# A NEW HYBRID PRE-CODING BASED INTERLEAVED ORTHOGONAL FREQUENCY DIVISION MULTIPLE ACCESS (IOFDMA) SYSTEM FOR VEHICULAR AD-HOC NETWORK

<sup>1</sup>Mohsin Khan, <sup>2</sup>Imran Ullah Khan, <sup>3</sup>Imran Baig

<sup>1</sup>The University of Lahore, Sargodha Campus

<sup>2</sup>Department of Electrical Engineering, Qurtuba, University of Science and IT, Lahore

<sup>3</sup>Department of Electrical and Computer Engineering, Dhofar University, Salalah, Sultanate of Oman

<sup>1</sup>Mohsin.khan@cs.uol.edu.pk, <sup>2</sup>imrankhann0321@gmail.com, <sup>3</sup>ibaig@du.edu.om

**ABSTRACT:** The OFDMA has been used by researchers as a modulation technique, for next generation networks, due to its robust against inter symbol, inter carrier interferences. Moreover, it also provides best quality of service for multiple users, efficient usage of bandwidth. However, a high peak to average power ratio and Bit Error Rate (BER) are some of its disadvantages, using the downlink of 4G networks. Therefore, a new hybrid pre-coding based interleaved OFDMA model, combined with SLM technique, has been proposed. The proposed model has shown better PAPR performance, as compared to the previous proposed pre-coding based IOFDMA, and conventional IOFDMA system models. Moreover, improved BER performance is shown, as compared to that of conventional IOFDMA systems. The derived DST matrix has shown lower complexity, as compared to previous proposed WHT matrix. The proposed model is bandwidth efficient, and minimizes the PAPR without using any error control codes, and causes extra transmission of code information. The proposed technique does not require any complex optimizations, power increase, and side information, and demonstrated efficient BER performance gain in multipath fading channels.

Keywords: PAPR, BER, SLM, WHT, DFT, DST

# I. INTRODUCTION:

The Vehicular Ad-Hoc Network (VANET) gained more popularity, due to potential of road safety and traffic coordination[1, 2]. To reduce the number of road accident, the VANET is considered an emerging technology, which provides abundant applications, such as travel information, maps, road guidance, and internet provision on the road, during traveling. The IEEE 802.11p standardized Vehicular Network (VENET), which also named Wireless Access in Vehicular Environment (WAVE)[3], gained more attention due to its advantages in transportation[4, 5]. The WAVE Physical (PHY) layer amended IEEE 802.11a, to construct IEEE 802.11p PHY layer. To reduce the multipath fading, the VANET uses10 MHz channel bandwidth for physical layer, and Orthogonal Frequency Division Multiplexing (OFDM) is used as a modulation technique[6, 7]. Using OFDM, the entire bandwidth is divided into N sub-channels or subcarriers. The subcarriers are transmitted parallel, to achieve high data rates, increase symbol duration and reduce Inter Symbol Interference (ISI)[8]. The OFDMA gives 18 dB gain in the upstream link budget and 12dB gain in the downstream link budget. The FFT size is much higher and it also divides the whole N subcarrier into sub channels (small group of subcarriers). Each sub channel is used for specific user. The OFDMA support different modulation techniques for different sub channel and each sub channel uses different transmitting energy. The main advantage of OFDMA is that one can allocate all available sub channels for a transmission burst. Moreover, the OFDMA based systems are pretty good for broadcast applications[9-11]. The OFDM and OFDMA are almost same, despite the subcarrier mapping. Three different techniques are used for subcarrier mapping in OFDMA based systems. These are Localized, Random and Random Interleaved subcarrier mapping systems. In Localized Subcarrier Mapping, the subcarriers are mapped with adjacent subcarriers and the sub channel group is used for one user. In Random Subcarrier Mapping, the subcarriers are mapped with equal distance, which forms a sub channel group for a specific

user. In Random Interleaved Subcarrier mapping scheme, the subcarriers are mapped through a random process with some permutations. The permutation techniques are mathematically described at the transmitter, and the receiver is synchronized to do the same permutation on the received data block[12].

The OFDMA based system is affected due to high correlation before Inverse Fast Fourier Transform (IFFT) block, in terms of degradation in PAPR and BER performance. A number of techniques have been proposed, to reduce correlation between OFDMA sub-carriers. Some of them are conventional, coding, and pre-coding techniques [13-15]. The SLM technique from conventional got more popularity, as this techniques does not impose additional power [15-17]. The Pre-coding based techniques got more popularity, as the complexity of the overall all system does not increase to the threshold value [18-21].

A number of pre-coding techniques have been proposed in the literature, to reduce the auto-correlation between sub-carriers. Some of these techniques are Walsh Hadamard Transform (WHT), Discrete Hartley Transform, Zadoff-Cho Transform, Discrete Cosine Transform, and Discrete Fourier Transform [12, 19, 22-24]. The proposed techniques have their own advantages and disadvantages, in different environment. For a technique to be acceptable, it must reduce the PAPR as well as BER. Moreover, some performance factors i.e. average power, complexity of the overall system, bandwidth expansion, spectral efficiency, and additional power, must be measured in a valid region. The pre-coding based techniques have less complexity, required no extra power, and no need of extra bandwidth.

The pre-coding techniques have been categorized into two sections. One of them is used to improve the BER performance. For example, the COFDM systems have been used, to improve the diversity gain of the OFDM signal [25, 26]. Moreover, the COFM systems also reduce the system complexity, at the expense of large decoding delay. However, these types of systems need Channel state Information (CSI) at the transmitter, which cause the loss in performance[27]. The

second types of techniques have been used, to improve PAPR for side information transmission, at the transmitting side. performance. These techniques use WHT, DHT, DCT, ZCT and DST, to reduce high PAPR [18, 28, 29]. This results in improved BER performance, in terms of BER reduction [12] [18, 28, 29]. In addition, these techniques use the pre-coding of the constellation symbols, with a linear channel independent pre-coder, which results in reduction of autocorrelation between OFDM symbols before IFFT operation, and spreads the information to all subcarriers. In case of multipath fading channel, these techniques take the advantage of the frequency variation in the channel, and reduce the BER. Due to the fix size of pre-coder, these techniques do not impose any complex optimization or power increase. A hybrid technique used for PAPR reduction have been also proposed in [22].

If there is some similarity in the input data of IFFT block of the OFDMA based system, then the autocorrelation issue arises, which causes the PAPR and BER performance degradations. The correlated data subcarriers are arranged in in-phase form, and passed through the IFFT block[30]. In the IFFT operation, the high correlated data blocks are multiplied, summed it up, and sampled. Since the high correlated input sequences (arranged in-phase) are added in-phase during IFFT [30]. This in-phase addition of input sequences causes high PAPR[31].

For discrete IFFT input sequence, the autocorrelation  $X_k$  can be given as [32]:

 $P_k = \sum_{n=1}^{N-K} X_{n+k} X_n^*$  k=0,...,N-1 (1)The maximum  $\alpha$  of PAPR is shown as:

α

$$\leq 1 + \frac{2}{N} \sum_{k=0}^{N-1} |P_k| \tag{2}$$

If the sub carriers are added in phase, this causes N times high peak power than average power. The PAPR is calculated through the following formula[33, 34]:

$$PAPR = \frac{\max(x^2(t))}{\max(x^2(t))}$$
(3)

Where x(t) denotes the amplitude of the signal. The high peak signals are transmitted through High power Amplifier (HPA). The high peak of OFDM signal causes HPA to operate in the saturation region, which distort the linearity of HPA. The nonlinearity of HPA also distorts the orthogonality of sub carriers, causes out of band distortion, in band radiation, and high BER probability. Due to high PAPR, the peaks saturate the HPA, and operate it on the nonlinear region. The HPA clips the high peaks above the saturation region. The high peaks consist of some data information which lost, and causes BER performance degradation. Moreover, this also causes the orthogonality issue, at the receiver side.

In this research work, a hybrid Discrete Sine Transform (DST) pre-coding based interleaved OFDMA system combined with SLM technique is proposed, to improve the PAPR & BER performance. The proposed system results are compared with WHT-IOFDMA, and Conventional SLM-IOFDMA systems. It is demonstrated from results that the proposed DST-SLM-IOFDMA technique showed good performance, as compared to the previous proposed techniques.

#### The Proposed Hybrid IOFMA Model: II.

The SLM are modified for OFDMA, to reduce the high PAPR The E [.] denotes expectation. with less complexity. Some of the subcarriers are dedicated III.

These subcarriers transmit all user information including phase sequence of each user, to the receiver. The receiver takes knowledge of subcarriers usage, for each user and assigns specific subcarriers to specific user, according to the information. In the proposed hybrid IOFDMA model, the SLM technique is applied on X data blocks with phase factors V.

Moreover, the DST pre-coder is applied on the produced sequences. The proposed hybrid DST-SLM-IOFDMA model is shown in the figure 1.

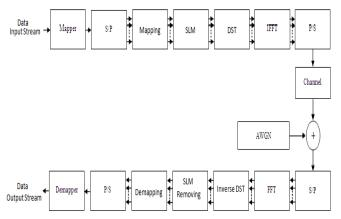


Fig. 1. The Proposed hybrid IOFDMA Model

For the SLM based DST pre-coding system, if we have X subcarriers data after serial to parallel conversion, then X can be shown as:

 $X = [X_0, X_1, X_{2...} X_{L-1}]^T$ (4)Each data block is multiplied with V dissimilar phase factors, each of length equal to L, and then we have,

 $B^{(v)} = [b_{v,0}, b_{v,1}, \dots, b_{v,L-1}]^T (v = 1, 2 \dots V),$ (5) The eq. (5) results in V altered data blocks. Therefore, the  $v^{\text{th}}$ phase sequence is shown by eq. (6) as:

$$X^{(v)} = [X_0 b_{v,0}, X_1 b_{v,1}, \dots, X_{L-1} b_{v,L-1}]^T, v = l, 2, 3 \dots V.$$
(6)

Each  $X_l^{\nu}$  can be defined as:-

 $X_{I}^{v} = X_{I}b_{vI}$ (7)Where l=0,1,....L-1, and v=1,2,3,....,V

After the SLM phase rotation multiplication process, the signal is passed from a DST-pre-coder block. If the DST precoded matrix A of size  $N = L \times L$  is multiplied with complex input signal vector X of size N, then it results a new matrix Y of size S, as shown by eq. (8):

$$Y = A. X = [y_0, y_1, ..., y_{S-1}]^T$$
(8)  
And,  

$$Y_i = \sum_{n=0}^{N-1} A_{i,n} X_n; \text{ wher } i = 1, 2, ..., S - 1$$
(9)

Where m = 0, 1, ..., N - 1, and  $A_{i,n}$  denotes the i<sup>th</sup> row and n<sup>th</sup> column of the Pre-coding matrix. The PAPR of signals for this system can be calculated as:

$$PAPR = \frac{\max[|x_n^{(v)}|^2]}{E[|x_n^{(v)}|^2]}$$
(10)

#### **Simulation Results and Discussion:**

blocks. The 10<sup>5</sup> random blocks are affectively used, as the lowermost probability measured is 10<sup>-3</sup>. The MATLAB simulator has been used for performance evaluation of the proposed system. The PAPR is evaluated statistically by using Complementary Cumulative Distribution Function (CCDF). The CCDF of PAPR for DST Pre-Coded I-OFDMA signal, measures the probability that the signal exceeds a given threshold  $PAPR_0(CCDF = Prob (PAPR > PAPR_0))$ . For the PAPR analysis, the simulation parameters are based on IEEE 802.11p VANET, and are described in table 1.

The simulation parameters, to find BER of the proposed model are shown in table 2. Moreover, to evaluate the BER performance for DST-Pre-Coded-IOFDMA based system, the computer simulation has been carried in MATLAB, using ITU vehicular A channel. The ITU vehicular A channel, corresponds to multipath fading channel with 6 taps, severe frequency selectivity in frequency domain, and longer delay as well.

The behavior of the autocorrelation function on the randomly generated OAM-16 sequence, normalized by length, is shown in figure 2. It is shown from the figure 2 that both autocorrelation functions have different side lobe levels.

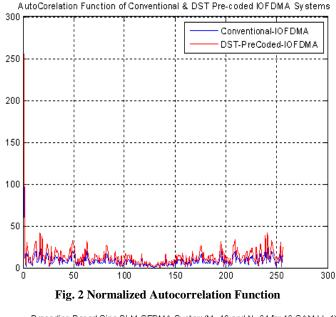
Channel Bandwidth	10 MHz
Oversampling Factor	4
Modulation	16-QAM and 64-
	QAM
Pre-Coder Type	DST
Sub-carrier Mapping	Interleaved
Pre-Coder Size	512
SLM Phase Factors	4 and 8
System Sub-Carriers (IFFT Size)	512
CCDF Clip-Rate	10-3

**Table 2: Simulation Parameters for BER** 

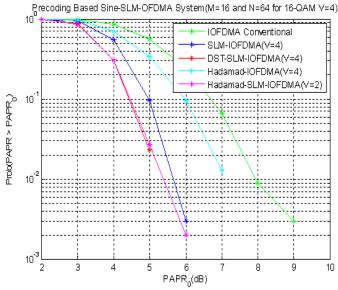
Channel Bandwidth	10 MHz
Modulation	QPSK
Sub-carrier Mapping	Interleaved
Pre-Coder Type	DST
Pre-Coder Size	512
Sub-Carriers	512
SLM Phase Factors	4 and 8
Equalization	MMSE
Channel	ITU Vehicular A Channel
Number of Iteration	> 10 <sup>4</sup>

The side lobe value of the DST-pre-coded-IOFDMA output is uniformly much smaller, as compared to the conventional IOFDMA sequence. The data with better autocorrelation function approximates to an impulse and produce a constant

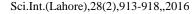
The simulations have been performed, using  $10^5$  random data output signal after IFFT. The figure 2 indicates that pre-coding is superior, to improve the autocorrelation shape of the data, and demonstrates that column-wise DST pre-coding recovers the autocorrelation of the data. Hence, this results to improve the PAPR performance over the previous proposed models. The figures 3, 4, 5 and 6 showed the CCDF comparison of PAPR, for the proposed IOFDMA model with WHT-precoding-SLM-IOFDMA[22],WHT-pre-coding-IOFDMA[18], SLM-IOFDMA [17], and the conventional IOFDMA model, respectively. The figures 3 and 4 indicated PAPR comparison for modulation QAM-16 as well as 4 tap V and QAM-16 as well as 8 tap V, respectively. The horizontal axis demonstrated the threshold for the PAPR in decibel and the vertical axis showed probability of the PAPR. It is demonstrated from figures 3 and 4 that the proposed hybrid model showed significant improvement in PAPR, as compared to the previous proposed models.











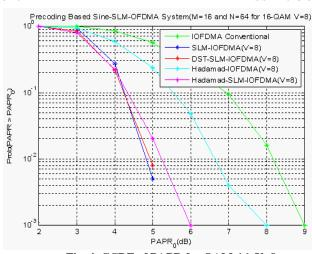
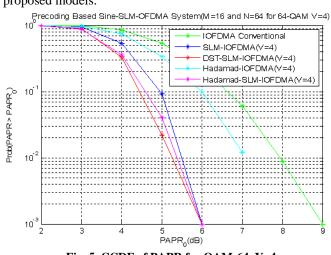
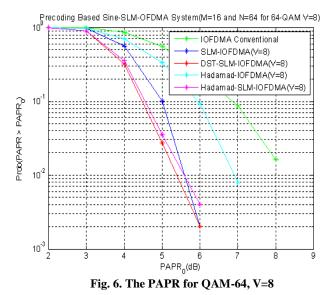


Fig. 4. CCDF of PAPR for QAM-16, V=8

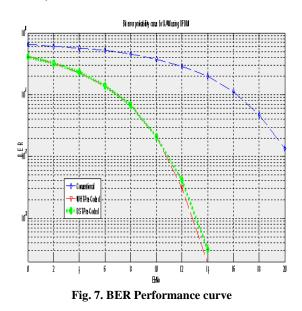
The figures 5 and 6 indicated PAPR comparison for modulation QAM-64 as well as 4 tap V and QAM-64 as well as 8 tap V, respectively. The proposed model indicated improvement, in terms of low PAPR, over the previous proposed models.







The BER performance comparison of DST-pre-coded-IOFDMA system, with the WHT-pre-coded-IOFDMA system, and the conventional IOFDMA system, is shown in figure 7. The QAM-16 modulation scheme is used. In order to obtain BER, the SNR of 14dB, 14.5dB and 22.8dB are taken for DST pre-coded based IOFDMA, WHT pre-coded IOFDMA and conventional IOFDMA systems, respectively. It is expressed from results shown in figure 7, that DST pre-coding based IOFDMA system demonstrated improved BER gain, as compare to WHT pre-coded IOFDMA and conventional IOFDMA systems.



### IV. CONCLUSIONS AND FUTURE WORK:

In this paper, a new Pre-Coding based IOFDMA system has been proposed for VANET. It has been shown from results that the proposed DST pre-coding IOFDMA system has better PAPR performance, as compared to the previous proposed WHT pre-coding based IOFDMA, and conventional IOFDMA systems. Moreover, improved BER performance is shown, as compared to conventional IOFDMA systems. It was also shown that the proposed DST matrix has lower complexity, as compared to WHT matrix, and results in reduced cost and complexity of the transmitter. Moreover, the proposed model does not need any side information between the transmitter and the receiver. The proposed model is bandwidth efficient as well, because it minimizes the PAPR without using any error control codes and causes extra transmission of code information. The proposed technique does not require any complex optimizations, power increase, and side information, and offer substantial BER performance gain in multipath fading channels.

This proposed work can be implemented, using the hardware, in future. The DST matrix derived could be more efficient as FFT. The proposed work can easily be applied to LTE, LTE advance, MIMO, and different wireless sensor networks for uplink communication.

March-April

# REFERENCES

- [1] M. Segata and R. Lo Cigno, "Emergency braking: a study of network and application performance," in Proceedings of the Eighth ACM international workshop on Vehicular inter-networking, 2011, pp. 1-10.
- [2] Y. Zhang and G. Cao, "V-pada: Vehicle-platoon-aware data access in vanets," Vehicular Technology, IEEE Transactions on, vol. 60, pp. 2326-2339, 2011.
- [3] D. Jiang and L. Delgrossi, "IEEE 802.11 p: Towards an international standard for wireless access in vehicular [17] M. Breiling, et al., "SLM peak-power reduction without environments," in Vehicular Technology Conference, 2008. VTC Spring 2008. IEEE, 2008, pp. 2036-2040.
- [4] S. U. Eichler, "Performance evaluation of the IEEE [18] M. Park, et al., "PAPR reduction in OFDM transmission 802.11 p WAVE communication standard," in Vehicular Technology Conference, 2007. VTC-2007 Fall. 2007 IEEE 66th, 2007, pp. 2199-2203.
- [5] K. Bilstrup, et al., "Evaluation of the IEEE 802.11 p [19] X.-G. Xia, "Precoded and vector OFDM robust to MAC method for vehicle-to-vehicle communication," in Vehicular Technology Conference, 2008. VTC 2008-Fall. IEEE 68th, 2008, pp. 1-5.
- [6] K. Naito, et al., "Cooperative Vehicle Information Delivery Scheme for ITS Networks with OFDM [20] Y.-P. Lin and S.-M. Phoong, "BER minimized OFDM Modulation Techniques," in Proc. of the Tenth International Conference on Networks (ICN 2011), 2011.
- O. Puñal, et al., "In VANETs we trust?: characterizing [7] RF jamming in vehicular networks," in Proceedings of [21] Z. Wang, et al., "Joint coding-precoding with lowthe ninth ACM international workshop on Vehicular inter-networking, systems, and applications, 2012, pp. 83-92.
- [8] Y. G. Li and G. L. Stuber, Orthogonal frequency division multiplexing for wireless communications: Springer Science & Business Media, 2006.
- communications: Artech House, Inc., 2000.
- [10] R. Knopp and P. A. Humblet, "Information capacity and power control in single-cell multiuser communications," in Communications, 1995. ICC'95 Seattle,'Gateway to Globalization', 1995 IEEE International Conference on, 1995, pp. 331-335.
- [11] N. T. David, Optimal power allocation over parallel [25] A. Joshi, et al., "PAPR reduction in OFDM with FEC Gaussian broadcast channels: Electronics Research Laboratory, College of Engineering, University of California, 1999.
- [12] I. Baig and V. Jeoti, "PAPR reduction in OFDM systems: Zadoff-Chu matrix transform based pre/post- [26] A. Joshi and D. S. Saini, "Coded-OFDM in various coding techniques," in Computational Intelligence, Communication Systems and Networks (CICSyN), 2010 Second International Conference on, 2010, pp. 373-377.
- [13] J. A. Davis and J. Jedwab, "Peak-to-mean power control [27] A. Joshi and D. Saini, "Performance analysis of codedand error correction for OFDM transmission using Golay sequences and Reed-Muller codes," Electronics Letters, vol. 33, pp. 267-268, 1997.
- [14] J. A. Davis and J. Jedwab, "Peak-to-mean power control in OFDM, Golay complementary sequences, and Reed-Muller codes," Information Theory, IEEE Transactions on, vol. 45, pp. 2397-2417, 1999.

- [15] M. Khan, et al., "A Review Paper On: The PAPR Analysis of Orthogonal Frequency Division Multiplexing (OFDM)," International journal of Mobile Networks Communications and Telematics, vol. 4, pp. 01-13, 2014.
- [16] S. H. Müller and J. B. Huber, "A novel peak power reduction scheme for OFDM," in Personal, Indoor and Mobile Radio Communications, 1997. Waves of the Year 2000. PIMRC'97., The 8th IEEE International Symposium on, 1997, pp. 1090-1094.
- explicit side information," Communications Letters, IEEE, vol. 5, pp. 239-241, 2001.
- using Hadamard transform," in Communications, 2000. ICC 2000. 2000 IEEE International Conference on, 2000, pp. 430-433.
- channel spectral nulls and with reduced cyclic prefix length in single transmit antenna systems," Communications, IEEE Transactions on, vol. 49, pp. 1363-1374, 2001.
- systems with channel independent precoders," Signal Processing, IEEE Transactions on, vol. 51, pp. 2369-2380, 2003.
- complexity turbo-decoding," Wireless Communications, *IEEE Transactions on*, vol. 3, pp. 832-842, 2004.
- [22] I. Baig and V. Jeoti, "DCT precoded SLM technique for PAPR reduction in OFDM systems," in Intelligent and Systems (ICIAS), 2010 International Advanced Conference on, 2010, pp. 1-6.
- [9] R. v. Nee and R. Prasad, OFDM for wireless multimedia [23] Y. KM, "On PAPR reduction in OFDM systems: A technique using Normalized Complex Hadamard Transform," 2007.
  - [24] I. Baig and V. Jeoti, "PAPR analysis of DHT-precoded OFDM system for M-QAM," in Intelligent and Advanced Systems (ICIAS), 2010 International Conference on, 2010, pp. 1-4.
  - (RS-CC and Turbo coding) using DHT preceding," in Instrumentation & Measurement, Sensor Network and Automation (IMSNA), 2012 International Symposium on, 2012, pp. 14-18.
  - multipath fading environments," in Computer and Automation Engineering (ICCAE), 2010 The 2nd International Conference on, 2010, pp. 127-131.
  - OFDM with ICI due to frequency offset," in Advances in Recent Technologies in Communication and Computing (ARTCom 2011), 3rd International Conference on, 2011, pp. 47-50.
  - [28] M.-J. Hao and C.-H. Lai, "Precoding for PAPR reduction of OFDM signals with minimum error probability," Broadcasting, IEEE Transactions on, vol. 56, pp. 120-128, 2010.

918

- Reduction in Mobile WIMAX," International journal of Engineering Research and General Science, vol. 3, pp. 1203-1209, 2015.
- [30] I. Baig and V. Jeoti, "A novel precoding based hybrid MC/SC radio access system for PAPR reduction in layered OFDMA of LTE-Advanced," IAENG International Journal of Computer Science, vol. 38, pp. 314-319, 2011.
- [29] V. a. S. S. T, "PTS Precoding Technique For PAPR [31] C. Tellambura, "Upper bound on peak factor of Nmultiple carriers," Electronics Letters, vol. 33, pp. 1608-1608, 1997.
  - [32] H. J. Myonghee Park, Jaehee Cho, et.al, "PAPR reduction in OFDM transmission using Hadamard transform," ICC 2000, pp. 430-433, 2000.